

Handyscope HS5

The world's best 500 MHz, 14 bit USB oscilloscope
30 MHz Arbitrary Waveform Generator

Datasheet



















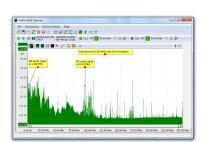














Oscilloscope / Spectrum analyzer / Multimeter / Data logger

14 bit (0.006 %) resolution (16 bit enhanced resolution)

500 MS/s sampling

250 MHz bandwidth

32 MSamples memory per channel

20 MS/s continuous streaming

0.25 % DC vertical accuracy, 0.1 % typical

1 ppm timebase accuracy

USB powered

Arbitrary Waveform Generator

1 μ Hz to 30 MHz sine, square, triangular and arbitrary waves

240 MS/s, 14 bit, 64 MSamples arbitrary waves

0 to ± 12 V output (24 V_{pp})

1 ppm timebase accuracy

Spurious (non harmonic) <-75 dB

8 ns rise and fall time

Handyscope HS5, an unbeatable oscilloscope

This Best in class USB oscilloscope features:

- 14 and 16 bit High Resolution USB Oscilloscope, 256 times more amplitude resolution than an 8 bit oscilloscope, with super zoom up to 32 Million samples
- 250 MHz USB Spectrum analyzer
- High Performance Digital Multimeter (DMM)
- Protocol analyzer
- USB Arbitrary Waveform Generator

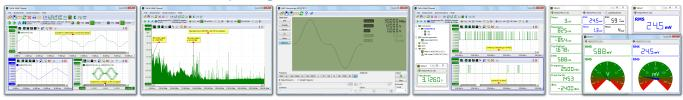
and provides the best that is available in industry, for a limited budget. The flexibility and quality that the Handyscope HS5 offers is unparalleled by any other oscilloscope in its class.

Models

The Handyscope HS5 is available in four different models with an extended memory option.

Handyscope HS5 model		530	220	110	055
Maximum sampling rate		500 MS/s	200 MS/s	100 MS/s	50 MS/s
Maximum streaming rate		20 MS/s	10 MS/s	5 MS/s	2 MS/s
Record length per channel	standard model	128 KiS	128 KiS	128 KiS	128 KiS
	XM option	32 MiS	32 MiS	32 MiS	32 MiS
Maximum AWG frequency		30 MHz	20 MHz	10 MHz	5 MHz
Δ\Δ/C = 22 = 27 × ×	standard model	256 KiS	256 KiS	256 KiS	256 KiS
AWG memory	XM option	64 MiS	64 MiS	64 MiS	64 MiS

More instruments in the smallest package.



Containing five instruments, the Handyscope HS5 is the most powerful compact measuring instrument in industry. For a user not always measuring at the same location or one who needs more space at his desk, the Handyscope HS5 is the best instrument. Its compact and robust construction makes the Handyscope HS5 perfect for portable use in combination with a laptop computer.

Built-in extremely low distortion USB arbitrary waveform generator

The Handyscope HS5 is the first High Resolution USB oscilloscope with a built-in 30 MHz signal generator. The built in USB Arbitrary Waveform Generator uses the latest techniques on signal synthesis, developed by TiePie engineering, giving the best signal fidelity in its class. An expensive stand-alone Arbitrary Waveform Generator is easily surpassed. With a spurious distortion as low as -85 dB at 100 kHz signal frequency, a very flat amplitude spectrum and a rise time of 8 ns, the created signals approach perfection. Combined with an output voltage of 24 $\rm V_{pp}$, a resolution of 14 bit at 240 MS/s and a waveform buffer of 64 MSamples, this makes the Handyscope HS5 AWG truly a high quality generator. Standard signal shapes like sine wave, square wave, triangle, pulse, DC and noise are available. When


a custom signal shape is required, this can be created in the 64 million samples large memory or by loading a previously measured signal from the oscilloscope.



High amplitude resolution, 256 times more than a standard oscilloscope

A standalone oscilloscope usually has a low resolution of 8 or 9 bit, combined with a limited display of just 5.7" or 8.5", displaying the measured signals in their actual resolution. Zooming in will then not reveal more details.

The Handyscope HS5 has high resolutions of 14 and 16 bit, making it a truly high precision oscilloscope. With a high resolution, the original signal is sampled much more accurate, the quantization error is much lower. The effect of a higher resolution can be clearly seen in the images below:

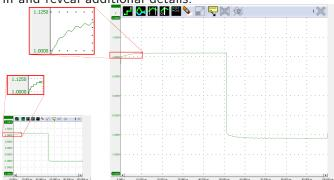


To display a signal measured with the Handyscope HS5 High Resolution oscilloscope at the same level of detail as the standalone oscilloscope, the display can be

Industry's first 1 ppm oscilloscope

The time base of the Handyscope HS5 is 25 to 100 times better than the comparable instruments of the competition. With a time base accuracy of 1 ppm, frequency and timing can be measured very accurately.

256 times larger. Viewing the signals on a 24" monitor immediately gives a very detailed impression of the signal. The smallest deviations are very well visible and because of the high resolution, it is still possible to zoom in and reveal additional details.



Shown are two displays, both showing a measurement of the same signal. The left display size corresponds to a size comparable to a standalone oscilloscope; at 8 bit resolution, zooming will not reveal more details. The right display corresponds to a maximized window on a standard PC screen; at 14 bit resolution, zooming will still reveal more details.

Coupling multiple instruments to a large combined instrument does not affect the time base accuracy, the timing deviation between the coupled instruments is 0 ppm.

Combining multiple instruments for fully synchronized measuring

The Handyscope HS5 is equipped with a sophisticated synchronization bus, allowing to connect multiple Handyscope HS5's to each other, which then can be used as a combined instrument. One of the connected Handyscope HS5's will act as master, the others as slaves. All instruments will measure at the same sample frequency (0 ppm deviation!) Apart from the synchronization bus there are also a trigger bus and a detection bus system. Multiple Handyscope HS5's can be connected to each other using a coupling cable. The maximum number of instruments is only imited by number available USB ports.

When the Multi Channel software is started, the coupled Handyscope HS5's are identified (each Handyscope HS5 has a unique number) and automatically combined to a larger instrument. Both the synchronization bus and the trigger bus are automatically terminated at both ends with the correct impedance.

Placing terminators is not required by the user. Combining the instruments is fully automatic. This unique possibility to create e.g. a 8 channel instrument is only available with the Handyscope HS5 and no other USB oscilloscope.



High performance USB digital multimeter

With the high resolution of 16 bits, the Handyscope HS5 can be used as a comprehensive and accurate high performance digital multimeter with good specifications (like e.g. RMS, peak-peak, Max, Min, Mean, Variance, Standard deviation, Frequency, duty cycle, Crest factor, Rise time, Fall time, dBm, etc.). Both numerical and gauge displays are available. The stable and very accurate time base of the Handyscope HS5 of 1ppm make very accurate frequency and time measurements possible. These qualities make an extra multimeter or frequency counter redundant and make the Handyscope HS5 unique in its class.

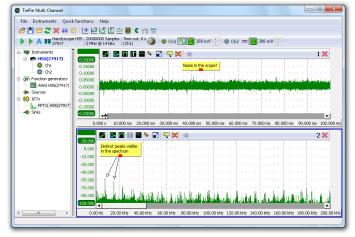
You can make as many displays as you want, in any size and different layouts.

Meter1 Meter3 O HS5(27917).Ch1 O HS5(27917).Cl 24.5 mv 59 1... ∃mv mum 825mv 13. Minimum -854_{mV} Meter2 O HS5(27917).Ch O HS5(27917).Ch 1678v 588_{mv} 24.5 mv 588_{mv} RMS RMS Frequency 2.500 MHz m۷ เ๊ฯ53 -2.400 dBm

Troubleshooting in the frequency domain

The Handyscope HS5 definitely brings an end to the idea that spectrum analyzers are expensive, hard to control and difficult to understand. The large flexibility of the spectrum analyzer makes it not just suitable for measuring high frequency signals of transmitters and receivers. A spectrum analyzer displays frequency along the X axis and along the Y axis the magnitude of the signal is displayed. This is called a frequency domain display.

When troubleshooting, usually an oscilloscope is used. But when the disturbance is small in amplitude and contains many frequencies, these signals are badly visible on an oscilloscope. They appear like noise signals. But, when these signals are viewed in the frequency domain, a much better overview is presented of the disturbance signals that are present and which frequencies they contain.



When e.g. measurements are performed on a system that contains switch mode power supplies, the disturbances caused by a power supply are easily detected by measuring in the frequency domain. The switch frequency of the switch mode power supply is measured by holding the probe close to the inductor of the power supply. This unique switch frequency is now known and can be stored in a reference channel. When this frequency is also measured at other locations in the system, the frequency is caused by the power supply. Precautions can be made to suppress the disturbing signal from the switch mode power supply. The suppression can be measured directly by the Handyscope HS5 USB spectrum analyzer. This method of troubleshooting is only possible (and unique for the Handyscope HS5) because the Handyscope HS5 contains:

- 250 MHz bandwidth
- 14 and 16 bit resolution
- 32 Million samples memory
- very fast FFT calculations

Because the Handyscope HS5 measures a with very high resolution in the frequency domain, disturbances can be detected and analyzed at one tenth of a Hertz accuracy. Up to 16 million frequency components can be displayed in a graph. Because of the high resolution of the Handyscope HS5 (14 and 16 bit resolution and 32 MSamples), small disturbances can be easily detected. When a precaution is made to suppress the disturbance, its effectiveness can immediately be checked with the Handyscope HS5. With the high resolution and the large memory of the Handyscope HS5, a spectrum with a dynamic range of more than 120 dB can be measured. This is unique in its class. With this large dynamic range, distortion measurements can be well performed.

Mega deep memory of 32 MSamples per channel

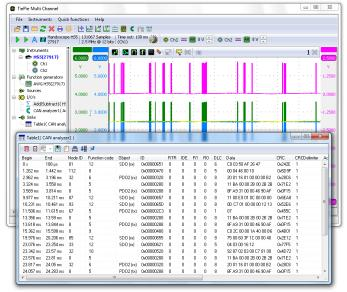
When measuring at high sample rates, a long record length is a must, otherwise the acquisition buffer is full before the signal is measured. Where most oscilloscopes have 2.5 kSamples or 100 kSamples memory, the Handyscope HS5 has 32 MSamples memory per channel. This gives the user 300 to 10000 times more memory. The advantage of deep memory is that once-only fast phenomena can be measured accurately or complete serial communication signal blocks like CAN Bus signals can be measured all at once. In the USB spectrum analyzer, the deep memory gives the advantage that a large dynamic range is created which sets troubleshooting in the frequency domain as a new standard.

The unlimited super zoom feature of the Handyscope HS5 allows to zoom in up to one individual sample, no matter what record length was selected.



Shown is a 30 million samples long measurement. The same signal is shown four times in different zooming factors, the lower right graph shows just 0.01 ms of the total 300 ms, a zoom factor of 30000. It still provides enough detail for accurate signal analysis.

Protocol analyzer



The various serial protocol analyzers of the Handyscope HS5 can be used to analyze and debug serial data buses. The data is displayed in an elaborate table with information on the serial data. Locating "wrong" data packets has become very easy. For each developer or service technician this is a welcome option. Protocol analyzers for CAN bus data, I²C communication and various other serial data communications are available.

To the left, decoded CAN bus messages are shown.

Scope and AWG synchronisation

With both the High Resolution USB oscilloscope and the USB arbitrary waveform generatorin one unit, it is easy to perform a synchronized measurement. It is e.g. possible to perform a sweep and directly measure the frequency spectrum. In the shown measurement a sweep from 1 MHz to 7 MHz is generated and injected in a resonance filter of 4 MHz, the output is directly measured. This is a real time measurement. When the resonance filter is heated, the drop in resonance frequency is immediately visible.



Handyscope HS5, an unbeatable High Resolution USB oscilloscope

Very fast 20 MSamples per second streaming Data logger

When unlimited deep memory is required, it is possible to stream the measured data directly to disk. The Handyscope HS5 is capable of streaming up to 20 mil-

lion samples per second, at 14 bit resolution. Using streaming measuring, difficult problems can be measured easily and traced back and analyzed.

Fast to work with the Handyscope HS5

By using set files and reference signals, a complex measurement can be performed quickly. A set file contains the setup of the Handyscope HS5. When a setup is made for a specific measurement, it can be saved on hard disk. A next time, this set file (with possible corresponding reference signals) can be read and the measurement can be performed again immediately and compared to the reference signal. Multiple reference signals can be in-

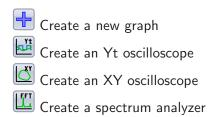
cluded in a set file. Exchanging measured signals with colleagues who have a Handyscope HS5 is very easy. A lot of time can be saved by immediately using the correct instrument setup and reference signals. Troubleshooting becomes very effective. By storing all set files on a computer, a historical overview of signals becomes easy and unlimited available.

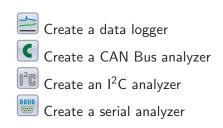
Ease of use



The convenient toolbars offer many ways to control the Handyscope HS5. The toolbars are fully customizable to meet the user's demands. The size of the toolbar buttons can be changed to simplify touch screen control. There are toolbars available for common operations like

saving or recalling measurements, for each opened instrument, for each channel and for the quick functions. Using quick functions, complex measurements can be performed immediately by a single click.





With the cursor measurements, individually for each graph, many signal properties can be determined.

The sample value at the left cursor

The sample value at the right cursor

The value difference between right and left cursor

The slope between the cursors

The maximum value between the cursors

The minimum value between the cursors

The top-bottom value between the cursors

The RMS value between the cursors

The mean value between the cursors

The variance of the values between the cursors

The standard deviation of the values between the cursors

The frequency of the signal between the cursors

The duty cycle of the signal between the cursors

The crest factor of the signal between the cursors

The rise time of the signal between the cursors

The fall time of the signal between the cursors

The dBm value of the signal between the cursors

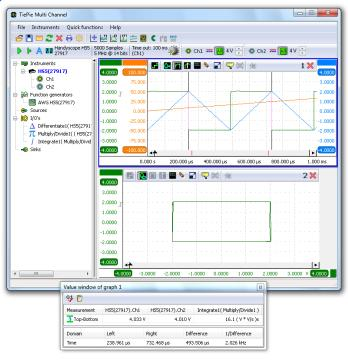
Sophisticated mathematics for in-depth signal analysis

The Multi Channel software for the Handyscope HS5 offers a large variety of mathematical operations like e.g. adding, subtracting, multiplying, dividing, integrating, differentiating, determining the square root, determining the logarithm, etc. These mathematical operations are available in the form of processing blocks and can be used to process the measured signals and reference signals.

Besides the basic mathematical operations, there are also several processing blocks to perform other, more complex operations on the data, like determining minimum or maximum values, limiting to specified range, averaging, filtering, applying gain and offset, resampling etc.

Combining these mathematical processing blocks gives unrivaled possibilities in constructing complex mathematical operations to analyze your measurements thoroughly and obtain all the information you need from your data. The results of these operations can be displayed in one or more graphs, can be displayed in numeric displays, in tables and can be written to disk in various common file formats.

Apply gain and offset to a signal \sum Add or subtract signals \prod Multiply or divide signals \bigcup Determine the square root of a signal \bigcup Determine the absolute value of a signal \bigcup Differentiate a signal \bigcup Integrate a signal \bigcup Determine the logarithm of a signal



This measurement determines the area of an XY graph, using multiplying, integrating and differentiating I/O's. The area is indicated in the Value window: $16 V^2$.

Apply a low pass filter to a signal

 $\overline{\mathcal{X}}$ Average a number of consecutive measurements

Limit the signal magnitude

Land Resample a signal to a different size

Collect streaming data blocks

Perform a Fast Fourier Transform on a signal

 $\ensuremath{\boldsymbol{\ddot{\kappa}}}$ Determine the duty cycle of a signal

Education laboratory

The many measurement examples and technical explanations that are given on the TiePie engineering website give the beginning user much information on how to use the Handyscope HS5 and in what areas it can be used. Basic information on measuring is given. A must for the beginning user and a source of inspiration for the experienced measurement specialist. www.tiepie.com/classroom

The Handyscope HS5 gives the user an instrument with a high accuracy both in amplitude (up to 16 bit)

and time and frequency (32 MSamples, 1 ppm). The integrated instruments make sure that most measurement problems can be solved and troubleshooting is limited to an absolute minimum. Are you working in research and development, manufacturing, service or education, the Handyscope HS5 is the instrument to deploy to visualize and analyze your signals. The Handyscope HS5 offers excellent and sophisticated measurement possibilities for an attractive budget for now and in the future.

Specifications

To achieve rated accuracy, allow the instrument to settle for 20 minutes. When subjected to extreme temperatures, allow additional time for internal temperatures to stabilize. Because of temperature compensated calibration, the Handyscope HS5 will settle within specified accuracy regardless of the surrounding temperature.

Oscilloscope

Acquisition system	
Number of input channels	2 analog
CH1, CH2	BNC
Maximum sampling rate	HS5-530 HS5-220 HS5-110 HS5-055
12 bit, measuring one channel	500 MS/s 200 MS/s 100 MS/s 50 MS/s
12 bit, measuring two channels	200 MS/s 100 MS/s 50 MS/s 20 MS/s
14 bit	100 MS/s 50 MS/s 20 MS/s 10 MS/s
16 bit	6.25 MS/s 3.125 MS/s 1.25 MS/s 625 kS/s
Maximum streaming rate	HS5-530 HS5-220 HS5-110 HS5-055
12/14 bit, measuring one channel	20 MS/s 10 MS/s 5 MS/s 2 MS/s
12/14 bit, measuring two channels	10 MS/s 5 MS/s 2 MS/s 1 MS/s
16 bit	6.25 MS/s 3.125 MS/s 1.25 MS/s 625 kS/s
Sampling source	
Internal	TCX0
Accuracy	±0.0001 %
Stability	± 1 ppm over 0° C to 55° C
Time base aging	± 1 ppm per year
External	LVDS, on auxilary connectors
Input range	10 MHz
Memory	
Standard model	128 KiSamples per channel
XM option	32 MiSamples per channel 64 MiSamples on CH1 when CH2 not in use

BNC inputs CH1, CH2	
Туре	Single ended
Resolution	12, 14, 16 bit user selectable
DC Accuracy	0.25 % (0.1 % typical) \pm 1 LSB of full scale
Ranges	\pm 200 mV to \pm 80 V full scale
Coupling	AC/DC
Impedance	1 MΩ / 25 pF
Maximum voltage	200 V (DC + AC peak < 10 kHz)
Maximum voltage 1:10 probe	600 V (DC + AC peak < 10 kHz)
Bandwidth (-3dB)	50 % of sample rate, at 75 % of full scale input
AC coupling cut off frequency (-3dB)	±1.5 Hz

Trigger	
System	Digital, 2 levels
Source	CH1, CH2, digital external, AND, OR,
Trigger modes	Rising slope, falling slope, inside window, outside window
Level adjustment	0 to 100 % of full scale
Hysteresis adjustment	0 to 100 % of full scale
Resolution	0.024 % (12 bits)/0.006 % (14/16 bits)
Pre trigger	0 to 32 MiSamples, 1 sample resolution
Post trigger	0 to 32 MiSamples, 1 sample resolution
Digital external trigger	
Input	Auxilary I/O connector
Range	0 to 2.5 V (TTL)
Coupling	DC

Multi instrument synchronization	
Maximum number of instruments	Limited by number available USB ports
Synchronization accuracy	0 ppm

Probes	HP-9250
Bandwidth	
1:1	6 MHz
1:10	250 MHz
Rise time	
1:1	58 ns
1:10	1.4 ns
Input impedance	
1:1	1 M Ω (oscilloscope impedance)
1:10	10 M Ω (incl. 1 M Ω oscilloscope impedance)
Input capacitance	
1:1	47 pF + oscilloscope capacitance
1:10	17 pF
Compensation range	
1:1	-
1:10	10 to 35 pF
Working voltage	
1:1	300 V CAT I, 150 V CAT II (DC + peak AC)
1:10	600 V CAT I, 300 V CAT II (DC + peak AC)



Arbitrary Waveform Generator

Standard	Sine, square, triangle, pulse, noise, DC
Built-in arbitrary	Exponential rise and fall, $\sin(x)/x$, cardiac, haversine, lorentz, d-lorentz
Signal characteristics	
Sine	110-00 110-00 110-110
Frequency range	HS5-530 HS5-220 HS5-110 HS5-055
1 μHz to	30 MHz 20 MHz 10 MHz 5 MHz
Resolution	14 bit
Amplitude flattness	Relative to 1 kHz, 20 V _{pp}
< 100 kHz	±0.1 dB
< 5 MHz	±0.15 dB
< 20 MHz	±0.3 dB
< 30 MHz	±0.4 dB
Spurious (non harmonic)	
< 100 kHz	-75 dB _c
100 kHz to 1 MHz	-70 dB _c
1 MHz to 10 MHz	-60 dB _c
10 MHz to 15 MHz	-55 dB _c
15 MHz to 20 MHz	-45 dB _c
20 MHz to 30 MHz	-35 dB _c
Square	
Frequency range	HS5-530 HS5-220 HS5-110 HS5-055
$1~\mu$ Hz to	30 MHz 20 MHz 10 MHz 5 MHz
Rise/fall time	8 ns
Overshoot	< 1 %
Variable duty cycle	0.01 % to 99.99 %
Asymmetry	< 0 % of period $+$ 5 ns (@ 50 % duty cycle)
Jitter (RMS)	< 50 ps
Triangle	
Frequency range	HS5-530 HS5-220 HS5-110 HS5-055
1 μHz to	30 MHz 20 MHz 10 MHz 5 MHz
Resolution	14 bit
Linearity (of peak output)	< 0.01 %
Symmetry	0 % to 100 %, 0.1 % steps
Pulse	
Period	100 ns to 1000 s
Pulse width	15 ns to 1000 s
Variable edge time	20 ns to 1 s
Overshoot	< 1 %
Jitter (RMS)	< 50 ps
Noise	
Bandwidth (typical)	30 MHz
Resolution	14 bit
Arbitrary	
Frequency range	HS5-530 HS5-220 HS5-110 HS5-055
1 μHz to	30 MHz 20 MHz 10 MHz 5 MHz
Length	
Standard model	1 to 256 KiSamples
XM option	1 to 64 MiSamples
Resolution	14 bit
Sampling rate	HS5-530 HS5-220 HS5-110 HS5-055
	240 MS/s 200 MS/s 100 MS/s 50 MS/s
Rise/fall time	< 8 ns
Linearity (of peak output)	< 0.01 %
Settling time	< 8 ns to 10 $%$ final value
Jitter (RMS)	< 50 ps

Common characteristics	
Output channel	1 analog, BNC
Output range	-12 to 12 V (open circuit)
Amplitude	
Range	0.12 V, 1.2 V, 12 V (open circuit)
Resolution	12 bit
Accuracy	0.4 % of range
DC offset	
Range	-12 to 12 V (open circuit)
Resolution	12 bit
Accuracy	0.4 %
Noise level	
0.12 V	900 μV _{RMS}
1.2 V	1.3 mV _{RMS}
12 V	1.5 mV _{RMS}
Coupling	DC
Impedance	50 Ω
Overload protection	Output turns off automatically when overload is applied. Instrument will tolerate a short circuit to ground indefinitely.
Burst	
Waveforms	Sine, square, triangle, noise, arbitrary
Count	1 to 65535

Trigger	Software, external
Sweep	
Waveforms	Sine, square, triangle, noise, arbitrary
Туре	Linear, logarithmic
Count	Up. down

lodulation	
AM	
Carrier waveforms	Sine, square, triangle, arbitrary
Modulating waveforms	Sine, square, triangle, noise, arbitrary
Modulating frequency	2 mHz to 20 MHz
Depth	0.0 % to 100 %
Source	Internal
М	
Carrier waveforms	Sine, square, triangle, arbitrary
Modulating waveforms	Sine, square, triangle, noise, arbitrary
Modulating frequency	2 mHz to 20 MHz
Peak deviation	DC to 20 MHz
Source	Internal
SK	
Carrier waveforms	Sine, square, triangle, arbitrary
Modulating waveforms	50 % duty cycle square
Modulating frequency	2 mHz to 20 MHz
Peak deviation	$1~\mu$ Hz to $20~\mathrm{MHz}$
Source	Internal

System characteristics	
System	Constant Data Size
Memory	
Standard model	256 KiSamples
XM option	64 MiSamples
Operating modes	Continuous, triggered, gated
Sampling rate	HS5-530 HS5-220 HS5-110 HS5-055
	240 MS/s 200 MS/s 100 MS/s 50 MS/s
Sampling source	Internal TCXO
Accuracy	0.0001 %
Stability	± 1 ppm over 0° C to $+55^{\circ}$ C
Time base aging	± 1 ppm per year

Trigger

Handyscope HS5, an unbeatable High Resolution USB oscilloscope

General

Power	
Power	From USB or external input
Consumption	5 V _{DC} , 2000 mA max
External power	From second USB port or power adapter
Power adapter	External
Input	110 to 240 V_{AC} , 50 to 60 Hz 0.85 A Max., 50 VA to 80 VA
Output	5.5 V _{DC} , 2.0 A
Dimension	
Height	30 mm / 1.2"
Width	45 mm / 1.8"
Length	75 mm / 3"
Replaceable mains plugs for	EU, US, AU, UK
Order number	TP-UE15WCP1-055200SPA



I/O connectors



CH1, CH2	BNC	
AWG	BNC	

Rear



USB	Fixed cable with USB type A plug, 1.8 m
Extension connector	D-sub 9 pins female
Power	3.5 mm power socket
Auxiliary I/O connectors 1 to 2	HDMI type C socket

Physical	
Height	25 mm / 1.0"
Length	170 mm / 6.7"
Width	140 mm / 5.2"
Weight	430 g / 15 ounce
USB cord length	1.8 m / 70"

Interface	
Interface	USB 2.0 High Speed (480 Mbit/s)

System requirements	
PC I/O connection	USB 1.1, USB 2.0 or newer
Operating System	Windows 2000/XP/Vista/7, 32 and 64 bits

Environmental conditions	
Operating	
Ambient temperature	0 to 55°C
Relative humidity	5 to 90 % non condensing
Storage	
Ambient temperature	-20 to 70° C
Relative humidity	5 to 95 % non condensing

Certifications and Compliances	
CE mark compliance	Yes
RoHS	Yes
EN 55011:2009/A1:2010	Yes
EN 55022:2006/A1:2007	Yes
EN 61000-6-1:2007	Yes
EN 61000-6-3:2007	Yes

Warranty	
Warranty	Three year standard, five years optional, covering all parts and labor, excluding probes

Accessories included	
Instrument	Handyscope HS5 : HS5-xxx-xx (see below)
Probes	2 × 1:1 / 1:10 : HP-9250
Accessories	Power adapter : TP-UE15WCP1-055200SPA USB power cable : TP-USB-PWR-P3.5
Software	For Windows 2000/XP/Vista/7
Drivers	For Windows 2000/XP/Vista/7
Manual	Instrument manual and software user's manual



Customer service

TiePie engineering instruments are designed, manufactured and tested to provide high reliability. In the unlikely event you experience difficulties, the TiePie engineering instruments are fully warranted for three years. This warranty includes:

- No charge for return shipping
- Long-term 7-year support
- Upgrade to the latest software at no charge

Handyscope HS5 Model	3 year warranty Order code	5 year warranty Order code
500 MS/s, 30 MHz AWG, 128 KiS	HS5-530	HS5-530-W5
200 MS/s, 20 MHz AWG, 128 KiS	HS5-220	HS5-220-W5
100 MS/s, 10 MHz AWG, 128 KiS	HS5-110	HS5-110-W5
50 MS/s, 5 MHz AWG, 128 KiS	HS5-055	HS5-055-W5
With extended memory option	3 year warranty Order code	5 year warranty Order code
500 MS/s, 30 MHz AWG, 32 MiS	HS5-530XM	HS5-530XM-W5
200 MS/s, 20 MHz AWG, 32 MiS	HS5-220XM	HS5-220XM-W5
100 MS/s, 10 MHz AWG, 32 MiS	HS5-110XM	HS5-110XM-W5
	LICE OFFICE	LICE OFFENA WE
50 MS/s, 5 MHz AWG, 32 MiS	HS5-055XM	HS5-055XM-W5



TiePie engineering Koperslagersstraat 37 8601 WL Sneek The Netherlands Tel.: +31 515 415 416 Fax: +31 515 418 819 E-mail: sales@tiepie.nl

www.tiepie.nl

This information is subject to change without notice. Copyright © 2012 TiePie engineering. All rights reserved. Revision 1.2, October 1, 2012.