




RF HOUSINGS

The TBRFH7 RF housing is ideal for accommodating passive RF building blocks operating up to 6 GHz. The housings consists of a chassis carrying a female and a male BNC connector and a threaded cylinder. The housings are ideal for passive RF building blocks such as filters or attenuators. The housings come with an RF absorbing pad to suppress coupling and cavity resonance.





Picture 1: TBRFH7 RF housing components



Picture 2: TBRFH7, assembled RF housing



Picture 3: TBRFH7 RF housing application example - RF filter





RF HOUSINGS

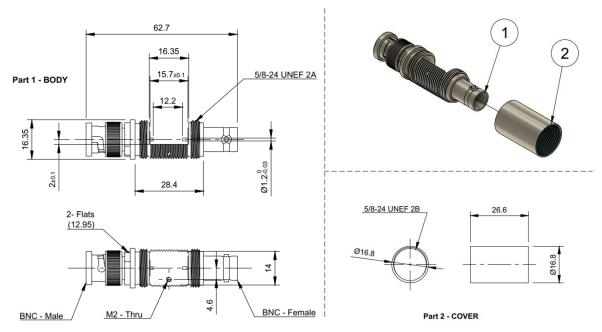
1 Technical data

Diameter:	17 mm max.	
Length:	62.7 mm	
Weight:	60 g	
Max. PCB dimension:	15,5 mm x 13.6 mm, max. 1.2 mm PCB thickness	
Housing material:	Brass, Nickel plated	
RF connectors:	BNC-Male, BNC-Female	
RF absorbing foam:	Carbon loaded, 1 GHz to 18 GHz,	
-	15 mm x 12mm, 3.2 mm thickness	

2 Parts list

RF chassis	1 pc
Threaded cylindrical tube	1 pc
RF absorber pad	1 pc
Screws, M2 x 4, stainless steel	1 pc

3 Mechanical drawings



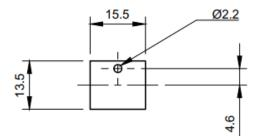
Picture 4: Housing dimensions





RF HOUSINGS

*Recommended PCB Dimension PCB thickness : 1.2mm



4 Ordering Information

Part Number	Description	
TBRFH7	Coaxial RF housing, BNC-Male / BNC-Female	

Table 2 – Ordering Information

5 History

Version	Date	Author	Changes
V 1.0	08.09.2022	Minh Nguyen	Creation of the document
V 1.1	07.02.2023	Minh Nguyen	Update drawing (Add Recommended PCB dimension)